

REPORT

International Women's Day- 08.03.2022

Report on celebration of International Women's Day at Tecnia Institute of Advanced Studies, Rohini on 08.03.2022

Event

: Self-defense Programme on International Women's Day

Convener

: Ms. Vaishali Prasad, NSS- Nodal Officer

Co-Convener: Dr. Garima Singh, Member Secretary, ICC

: 8th March, 2022

Day

: Tuesday

Time

: 11:30 AM

Event Mode : Offline

Venue

: Multipurpose Hall, PG Building, TIAS

C

Participants : Students of MBA/BBA/BCA/BA(JMC) Programme

No of Participants: 100

Learning Objectives

- > To educate the girl students about different types of Violence's against them.
- > To provide knowledge of self Defense.
- > To trained them the tricks of self Defense.
- > To deal with the issues of girls relating to eve teasing cases and other domestic violence.

Purpose of the Workshop:

The need of the hour for the girls and women in the society is to safeguard them against violence committed against them. It is felt that Student Welfare along with NSS in association with ICC can strengthen the girl students for their self-protection and women empowerment through a workshop of Self Defence.

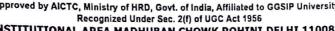




TECNIA INSTITUTE OF ADVANCED STUDIES

NAAC ACCREDITED GRADE "A" INSTITUTE

Approved by AICTC, Ministry of HRD, Govt. of India, Affiliated to GGSIP University EGAC



INSTITUTIONAL AREA MADHUBAN CHOWK, ROHINI, DELHI 110085
Tel:91-11-27555121-24, E-Mail: directortias@tecnia.in, Website: www.tiaspg.tecnia.in



Report

C

•

•

1

2

1

1

(

(

(

The workshop started with an inaugural speech by Dr. Ajay Kumar, Director, TIAS He highlighted the key points why such kinds of workshops are required to sensitize our girl child/students to self-protect themselves in public places as well as at home. He also pointed out that this is the demand of the hour as we can relate ourselves to the news items of domestic violence, eve-teasing cases and other severe forms of violence against women and children which is pouring in on a day to day basis.

The Demonstration Session:

After the inaugural session and felicitation ceremony, demonstration of the self-defense technique followed through some videos:

The tips she elaborated on how to self-protect and defend are:

First tip: Prevention is the best self-defense- Attackers, whatever their objectives, are looking for unsuspecting, vulnerable targets. So be sure to follow general safety tips like being aware of your surroundings, only walking and parking in well-lit areas, keeping your keys in hand as you approach your door or car, varying your route and times of travel, and other personal security precautions. Apart from avoiding confrontation, if you can defuse a situation (talk someone down from physically assaulting you) or get away—by handing over your wallet/purse or whatever they want, do that. Hand over your money rather than fight. Nothing you own is worth more than your life or health. If violence is unavoidable, however, to really defend yourself, you'll want to know ahead of time how to fight back effectively—it's possible even against someone bigger or stronger than you.

Second tip: Get Loud and Push Back-As soon as the attacker touches you or it's clear that escape isn't possible, shout loudly (-BACK OFF!||) and push back at him or her. This does two things: it signals for help and it lets the attacker know you're not an easy target. It may not dissuade all attackers, but getting loud will warn off those that were looking for easy prey.



0

6

6 (6 0

1)

TECNIA INSTITUTE OF ADVANCED STUDIES

NAAC ACCREDITED GRADE "A" INSTITUTE

Approved by AICTC, Ministry of HRD, Govt. of India, Affiliated to GGSIP University

Recognized Under Sec. 2(f) of UGC Act 1956

ACCREDITED

Recognized Under Sec. 2(f) of UGC Act 1956

ACCREDITED

ACCREDITED

Recognized Under Sec. 2(f) of UGC Act 1956

ACCREDITED

ACCRE





INSTITUTIONAL AREA MADHUBAN CHOWK, ROHINI, DELHI 110085 Tel:91-11-27555121-24, E-Mail: directortias@tecnia.in, Website: www.tiaspg.tecnia.in

Third tip: Remember the Most Effective Body Parts to Hit-When you're in a confrontation, you only have a few seconds and a few moves to try before the fight may be decided. Before an attacker has gained full control of you, you must do everything you canconserving as much energy as possible—to inflict injury so you can get away. So aim for the parts of the body where you can do the most damage easily: the eyes, nose, ears, neck, groin, knee, and legs. Depending on the position of the attacker and how close he is will determine where you will strike and with what part of your body you will employ. Do not step in closer. say, to strike his nose with your hand, when you can reach his knee with a kick.


Eyes: Gouging, poking, or scratching the attacker's eyes with your fingers or knuckles would be effective, as you can imagine. Besides causing a lot of pain, this should also make your escape easier by at least temporarily interfering with his vision.

Nose: If the attacker is close in front of you, use the heel of your palm to strike up under his nose; throw the whole weight of your body into the move to cause the most pain and force him to loosen his grip on you. If he's behind you, you can strike his nose (from the side or front) with your elbow. Either way, aims for the nasal bones.

Neck: The side of the neck is a bigger target, where both the carotid artery and jugular vein are located. You could possibly temporarily stun your attacker with a knife hand strike (all fingers held straight and tightly together, with thumb tucked and slightly bent at the knuckle) at the

Knee: Knee is an ideal self-defense target, vulnerable from every angle and easily kicked without risk of your foot being grabbed. Kick the side of the knee to cause injury or partially incapacitate your attacker. Kicking the front of the knee may cause more injury but is less

Use your elbows, knees, and head. Those are the parts of the body that are most sensitive when hit. Now here are the parts of the body used most effectively for inflicting damage: your elbows, knees, and head (they're your body's bony built-in weapons).



1

0

Accredited 21001:2018 51001:2018

Recognized Under Sec. 2(f) of UGC Act 1956 INSTITUTIONAL AREA MADHUBAN CHOWK, ROHINI, DELHI 110085 Tel:91-11-27555121-24, E-Mail: directortias@tecnia.in, Website: www.tiaspg.tecnia.in

Use everyday objects. Everyday objects you carry around with you or things in your environment can also be used to your advantage as weapons. Hold a key or pen between your middle and ring finger while you're walking home in the dark for more assurance. Outdoors, you can toss some dirt or sand into your attacker's eyes. Women are often told to spray perfume or hairspray into an assailant's eyes. The point is, use whatever you can to make your defense stronger (for more inspiration, watch some Jackie Chan movies).

Leverage your weight. No matter your size, weight, or strength in relation to your opponent, you can defend yourself by strategically using your body and the simple law of physics.

Different techniques to self-defend against different forms of attacks are: Wrist Hold: What to do when an attacker has grabbed your wrist. Instead of pulling back to try to get out of the hold, squat down into a strong stance, then lean forward and bend your elbow towards him all the way towards his forearm until he can no longer hold onto your wrist. Here the point is to put strong pull either upwards or downwards depending upon where the thumb of the attacker points to. Demo on how to free from wrist hold Demo on how to free from wrist hold Demo on how to free from wrist hold Demo on how to free from wrist hold.

Stop an outside strike: This basic defense move protects you from strikes—or slaps, or punches, or waving batons—as an attacker approaches you from the front. As the attacker approaches, bring your arms out, fingers extended, elbows slightly bent. Stop your attacker by raising your forearm inside your attacker's oncoming arm-so he can't hit your face. At the same time, use your other hand to make a perfect fist and punch your attacker in one of the soft spots in the face: the nose, the jaw, or the throat—whatever is available. Use of fist for self defense when attacked from front Use of extended fingers to attack Also use palm, hand with the outer edge when striking a target on the upper half of the body you will use your hand. Effective strikes can be made with the outer edge of your hand in a knife hand position, a palm strike or knuckle blow for softer targets or a tightly curled fist. Using slaps to stop an attacker with full force Use of forearm to stop an attacker's oncoming arm.

Escape a bear hug: It's when someone approaches from behind and grabs you, pressing your



TECNIA INSTITUTE OF ADVANCED STUDIES

NAAC ACCREDITED GRADE "A" INSTITUTE

Approved by AICTC, Ministry of HRD, Govt. of India, Affiliated to GGSIP University

Recognized Under Sec. 2(f) of UGC Act 1956

Accredited INSTITUTIONAL AREA MADHUBAN CHOWK, ROHINI, DELHI 110085 Tel:91-11-27555121-24, E-Mail: directortias@tecnia.in, Website: www.tiaspg.tecnia.in

Accredited 21001:2018



arms against the sides of your body. Drop your weight and try to hit his head with your elbows or stomp his feet with your feet. If that doesn't work, pull his fingers back to force him to release you, rotate out of his hold, and attack him with your knees/kicks. Use of elbows to free from bear hug Use an open palm, strike hard and fast until his grip releases. Lunge forward slightly, and throw your elbow back to your attacker's belly/chin, turning to face him as you do. Run if you can, or continue the assault with punches to soft spots. Use of legs & knees to release from bear hug Using elbow to strike attacker

Use of hand edges to counter strike an attacker: It is one of the very effective self defense techniques which one should not miss. The main target for this technique is the neck and head, so it could be effectively used against anyone. Here you can hit the attacker's belly, neck, face, eye with the edges of your hand with full speed and force. The beauty of this technique is that it is simple, effective and easy to use even after almost no training and under a huge amount of stress and pressure. Hand edges to attack on belly Hand edges to strike on the face.

Glimpses of the session are: The vote of thanks was given by Ms Vaishali Prasad convener of the workshop. Expressing her gratitude she thanked Ms Mehak, BBA Student and Dr M N Jha, Dean, TIAS for their support and timely presence. She also thanked Dr. Ajay Kumar, Director, TIAS for his support and confidence in her for giving the move ahead.

Learning Outcome:

Students have learnt about:

- > Different types of Violence are against women.
- Importance of girls education about self Defense.
- Tricks of self Defense.
- The issues of girls relating to eve teasing cases.



TECNIA INSTITUTE OF ADVANCED STUDIES NAAC ACCREDITED GRADE "A" INSTITUTE

Approved by AICTC, Ministry of HRD, Govt. of India, Affiliated to GGSIP University
Recognized Under Sec. 2(f) of UGC Act 1956

INSTITUTIONAL AREA MADHUBAN CHOWK, ROHINI, DELHI 110085
Tel:91-11-27555121-24, E-Mail: directortlas@tecnia.in, Website: www.tiaspg.tecnia.in





51001:2018

GLIMPSE





TECNIA INSTITUTE OF ADVANCED STUDIES

NAAC ACCREDITED GRADE "A" INSTITUTE
Approved by AlcTc, Ministry of HRD, Govt. of India, Affiliated to GGSIP University
Recognized Under Sec. 2(f) of UGC Act 1956

INSTITUTIONAL AREA MADHUBAN CHOWK, ROHINI, DELHI 110085
Tel:91-11-27555121-24, E-Mail: directortias@tecnia.in, Website: www.tiaspg.tecnia.in







LIST OF BENEFICIARIES

Nukkad Natak on Beti Bachao Beti Padhao On 08.03.2022						
S.No	ENROLLMENT NO.	NAME	DEPARTMENT			
1	12921301719	AAYUSH	BBA			
2	11817001719	ADITYA BHARDWAJ	BBA			
3	35721301719	ADITYA RAJPUT	BBA			
4	11821301719	AYUSH ANAND	BBA			
. 2	12617001719	AYUSH GUPTA	BBA			
6	11521301719	AYUSH JALAM	BBA			



TECNIA INSTITUTE OF ADVANCED STUDIES

NAAC ACCREDITED GRADE "A" INSTITUTE

Approved by AICTC, Ministry of HRD, Govt. of India, Affiliated to GGSIP University

Recognized Under Sec. 2(f) of UGC Act 1956

INSTITUTIONAL AREA MADHUBAN CHOWK, ROHINI, DELHI 110085

Tel:91-11-27555121-24, E-Mail: directortias@tecnia.in, Website: www.tiaspg.tecnia.in.

Tel:91-11-27555121-24, E-Mail: directortias@tecnia.in, Website: www.tiaspg.tecnia.in

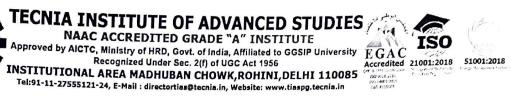






7	10617001719	BHUVAN SINGH BISHT	BBA
8	01917001719	CHAINIKA GAMBHIR	BBA
9	12621301719	DEEPANSHU GOEL	BBA
10	11921301719	DEEPANSHU MITTAL	BBA
11	03917001719	DEVANSH BORA	BBA
12	35821301719	DHRUV GOYAL	BBA
13	14217001719	DISHA BANSAL	BBA
			BBA
14	00117001719	GAGAN GOEL	BBA
15	06117001719	HARDIK SHARMA	BBA
16	00217001719	HARDIK SUNEJA	BBA
17	04017001719	HARSHIT ASIJA	BBA
18	11917001719	HĮMANSHI ĢOGIA	BBA
19	12717001719	JAHNVI NAYYAR	BBA
20	00517001719	JATIN KUMAR	
21	12017001719	KANISHKA KALRA	BBA
22	10717001719	KHYATI KHANNA	BBA
23	13117001719	KRITI NAGI	BBA
24	04117001719	KUNAL BANSAL	BBA
25	10817001719	LAKSHIT ARORA	BBA
26	12917001719	LAVYA SALUJA	BBA
27	12721301719	LOVISH ARORA	BBA
28	14317001719	MAHAK MALHOTRA	BBA
29	03717001719	MANAV JAWA	BBA
30	13017001719	MANSI BHARDWAJ	BBA
31	14417001719	MEHUL BHALLA	BBA
	35921301719	NAMAN JINDAL	BBA
32	11621301719	NANCY SALHOTRA	BBA
33	02017001719	PANSY KHAJURIA	BBA
34	11017001719	PAWAN SAINI	BBA
35	14017001719	PRIYA TIWARI	BBA
36	13221301719	PULKIT JAIN	BBA
37	12821301719	RAGHAV GOYAL	BBA
38	02117001719	RAHUL KHANNA	BBA
39		RAKSHIT RANA	BBA
40	12021301719 03817001719	RIYA CHADHA	BBA
41	10917001719	RIYAZ MONGA	BBA
42	11117001719	ROHAN CHOUDHARY	BBA
43	00617001719	RUDRANSH SHARMA	BBA
44	06317001719	SAKSHI SHARMA	BBA
45	06217001719	SANYAM AHUJA	BBA
46	14117001719	SHIVAM KANSAL	BBA
47	11721301719	SHREY AGGARWAL	BBA
48	12817001719	TANYA AILAWADI	BBA
49	00317001719	TARINI AGGARWAL	BBA
50	04217001719	TUSHAR BHATIA	BBA
51	05417001719	TWINKLE DHINGRA	BBA
52	02317001719	UMAR FAROOQ	BBA
53	13217001719	YASH RAJ	BBA ·
55	03617001719	YASHIKA TANWAR	BBA









S.NO PARTICIPANTS COURSE					
	THE THE PARTY	COURSE			
1.	MUSKAN	BCA			
2.	RISHIKA ARORA	BCA			
3.	JANVIE VERMA	MBA			
4.	AANCHAL	MBA			
5.	SHIKHA	MBA			
6.	ANAM AHEMD	MBA			
7	DIVYA	MBA			
8	MUSKAN AGGARWAL	MBA			
9	VANSHIKA NEGI	BA(J&MC)			
10	MUSKAN	BA(J&MC)			
11	DIKSHA WADHAWAN	BA(J&MC)			
12	AAKRITI SETHI	BA(J&MC)			
13	SHRUTI	BA(J&MC)			
14	GARIMA SHARMA	BA(J&MC)			
15	ANSHIKA NEGI	BA(J&MC)			
16	YASHIKA RAWAT	BA(J&MC)			
17	IRA SHARMA	BA(J&MC)			
18	ISHIKA TAYAL	BA(J&MC)			
19	SRISHTIGUPTA	BA(J&MC)			
20	ISHIKA KAPOOR	BA(J&MC)			
21	KHUSHI PRUTHI	BA(J&MC)			
22	KAVITA KUMARI	BA(J&MC)			
23	BHAWYA GARG	BA(J&MC)			
24	KHYATI LUTHRA	BA(J&MC)			
25	SHRUTIJAIN	BA(J&MC)			
26	YASHYADAV	BA(J&MC)			
27	VANSHIKABANSAL	BA(J&MC)			
28	SHRUTIBHANDARI	BA(J&MC)			
	PAESHA	BCA			
30	TISHA AGGARWAL	BA(J&MC)			
31	VAANYAKANSAL	BA(J&MC)			
32	TANISHQAGUPTA	BA(J&MC)			
12	IIYA CHORARIA	BA(J&MC)			
	TANYA GERA	BA(J&MC)			
	TANISHQ	BA(J&MC)			
5	IVIAIDITÁ				





TECNIA INSTITUTE OF ADVANCED STUDIES NAAC ACCREDITED GRADE "A" INSTITUTE Recognized Under Sec. 2(f) of UGC Act 1956 INSTITUTIONAL AREA MADHUBAN CHOWK, ROHINI, DELHI 110085 Tel:91-11-27555121-24, E-Mail: directortias@tecnia.in, Website: www.tiaspg.tecnia.in							
36	KASHISH MALHOTRA	na.in, Website: www.tiaspg.tecnia.in					
37	RIYA PRABHAKAR	BCA					
38	KUSUM YADAV	BCA					
39	MUSKAN DHAMIJA	BBA					
40	NEHA KUMARI	BCA					
41	KHUSHI GAUR	BCA					
42	AARCHI SINGAL	BCA					
43	MEGHA	BCA					
44	RICHA YADAV	BCA					
45	RIA KOCHER	BCA					
	STIDIC	BCA					

Ms. Vaishali Prasad **Nodal Officer-NSS**

Garima Singh Member Secretary, ICC

Dr. Namita Mishra (Chairperson, ICC)